

PGT Commercial

ALUMINUM






PGT Commercial manufactures products that deliver solutions for some of the most demanding commercial and residential applications in the industry. Our windows and doors are built to withstand and protect, providing strength that is second to none.

PGT Commercial meets the challenges of your biggest projects, like commercial high-end residential needs, including retail, condo, luxury high rises, multifamily, schools, hotels, resorts, healthcare, mixed use, and more. Designer friendly, impact resistant, and built to last — we lead with quality and reliability. Always.

PGT COMMERCIAL SS3500

Impact Storefront Window



Specifications

- → Available in White, Bronze, Clear Anodized
- → Max Width: 144" (centerline) at 48" frame height
- → Max Height: 144" (frame) at 58.25" centerline width
- → Frame Depth: 1.75" x 5"
- \rightarrow Maximum Design Pressure: +90/-120 PSF
- → Florida Product Approval

Standard Features

- → 9/16" Laminated,1-3/16" Laminated Insulating
- → Extruded aluminum snap on glazing beads
- → Internally wet glazed


Optional

- \rightarrow Mill finish and custom colors
- → Reverse internally wet glazed with exterior sacrificial cap

2 | PGT® Commerical Custom Windows and Doors | 3

PGT COMMERCIAL SS3520

SlimFront Impact Storefront Window



Specifications

- → Available in White, Bronze, Clear Anodized
- → Max Width: 180" (centerline) at 48" frame height
- → Max Height: 180" (frame) at 48" centerline width
- → Frame Depth: 5"
- → Maximum Design Pressure: +90/-120 PSF
- → Florida Product Approval

Standard Features

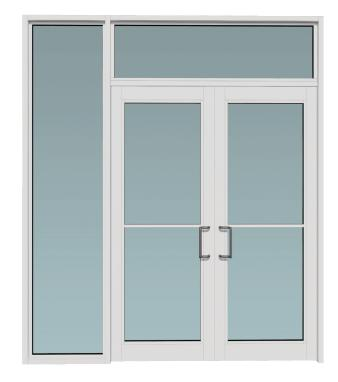
- → 9/16" Laminated, 1-1/4" Laminated Insulating
- → Extruded aluminum snap on glazing beads
- → Internally wet glazed

Optional

- → Mill finish and custom colors
- → No Jamb anchor required

PGT COMMERCIAL SE3550

Impact Storefront Door



Specifications


- → Available in White, Bronze, Clear Anodized
- → Maximum Width:51.5" single configurations99.5" double configurations
- → Maximum Height: 120" for single and double configurations
- → Frame Depth: 5"
- → Maximum Design Pressure: +90/-120 PSF
- → Florida Product Approval

Standard Features

- → 9/16" Laminated, 1-3/16" Laminated Insulated Glass
- → Standard 3 point locking system
- → Designed to be used in tandem with the SS3500 and SS3520

Optional

- → Single and double door configurations
- → Mill finish and custom colors
- → Panic hardware, closers, and thresholds
- ightarrow 10" bottom rail for ADA compliance



4 | PGT® Commerical Custom Windows and Doors | 5



FINISHES

GLASS TINTS



White



Bronze



Clear Anodized



Clear



Bronze



Gray



Green



Azure Blue



, T

Tinted to reduce light and protect the natural habitat of marine turtles. Ask your dealer to learn more.



Benefits of working with PGT Commercial

- → Specification writing
- → Optimized Product selection (Performance, Aesthetic Design Intent, and Project Budget)
- → Custom product design consultation
- → Code compliance assessment (ADA, Turtle, Energy)
- → Engineering Support
- → Site specific testing
- → LEED assistance
- → Material samples (Corners to full Mock-ups)
- → Professional Project Management
- → Jobsite deliveries
- → In House Service Techs
- → Service/ Quality Control field visits
- → Delivery on time and complete
- → Robust Warranty Transferability, Residential Intruder protection, etc

6 | PGT® Commerical Custom Windows and Doors | 7



Scan to Shop PGT® Products

At PGT°, we're committed to delivering windows and doors you can rely on with Always On protection. Contact your local dealer today to get started.

pgtwindows.com | North Venice, FL | 1866.801.0638









PGT Commercial

A national manufacturer of premium windows and doors whose technically advanced products can withstand some of the toughest weather conditions on earth and are revolutionizing the way people live by unifying indoor and outdoor living spaces.

©2024 PGT® 11/2024 MD0100001